

(An ISO 3297: 2007 Certified Organization)

Vol. 3, Issue 5, May 2014

Study of Microstrip Antenna Using Various Types of EBG Cells

Savita M Shaka.¹ Prashant R.T.¹ Vani R.M.² and Hunagund P.V.¹

Dept. of P G Studies and Research in Applied Electronics, Gulbarga University, Gulbarga, Karnataka, India¹

University Science Instrumentation Centre, Gulbarga University, Gulbarga, Karnataka, India²

ABSTRACT: In this paper the study is done by loading the various types of Electromagnetic Band Gap (EBG) cells on the ground plane of the Microstrip antenna (MSA). The antennal gives a virtual size reduction of 59.10% and gives a multi bands and operates in the frequency range of 1 to 15 GHz and gives the enhanced bandwidth of 33.35%. The antenna2 gives a maximum virtual size reduction of 80.3% and gives a multi bands and operates in the frequency range of 2 to 14 GHz and gives the enhanced bandwidth of 61.85%. The proposed antenna is simple in its structure with low cost substrate material. The proposed antenna may find application in microwave communication systems.

KEYWORDS: Microstrip Antenna, Electromagnetic Band Gap (EBG), STAR EBG, Uniplanar EBG, Back lobes.

I.INTRODUCTION

Modern communication devices and applications such as mobile cellular handsets, cordless phones, blue tooth devices and WLAN's call for an extreme compact antenna covering a wide operational bandwidth. Microstrip antennas are attractive as they have several advantages like low cost, low profile planar configuration. But the antenna size is large for operation in the frequency bands of mentioned applications [1]. Moreover the bandwidth of microstrip antenna is relatively narrow. Several promising techniques are reported in the literature for enhancing the bandwidth, of microstrip antennas. But these methods are effective with a compromise over area and thickness of the antenna [2]. The main disadvantages are excitation of surface waves that occurs in the substrate layer & radiation of electromagnetic energy in different directions from radiations source. Surface waves are undesired because when a patch antenna radiates, a portion of total available radiated power becomes trapped along the surface of the substrate. Therefore, surface wave can reduce the antenna efficiency, gain and bandwidth [3-4].

One solution to reduce above drawbacks is using EBG structure. The EBG structures are periodic structures that are composed of dielectric, metal or metallo-dielectric materials. These structures can prevent or assist wave propagation in special directions and frequencies therefore they can be used as spatial and frequency filter [5]. The uniplanar EBG cells are easy to fabricate by print and etch method. The EBG surfaces have advantages, of low profile, light weight, and low fabrication cost, and are widely considered in antenna engineering [6]. Thus, it specifies the fabrication process & is compatible with microwave & millimetre wave circuit.

In this paper a simple technique has been demonstrated to construct the microstrip antenna for virtual size reduction and multiband operation. The antenna gives highest virtual size reduction and enhanced bandwidth by loading EBG cells on the ground plane. The proposed antenna gives backlobe reduction radiation characteristics. The obtained results are quite good compared to the literature values.

II. ANTENNA & EBG STRUCTURE

In this paper a conventional microstrip antenna (MSA) has been designed for 6GHz. The antenna is designed on FR4 with dielectric constant $\epsilon r = 4.4$ and with the height of h=1.6mm with the width of W=15.24mm and the length L=11.33mm respectively. The antenna is fed by strip line fed Lf50=6.18mm & Wf50=3.06mm to match the impedance and quarter wave transformer Lt=4.92mm & Wt=0.5mm is used and ground plane Lg=40mm & Wg=40mm is considered for the design. The geometry is as shown in Fig.1 (a) and the photographic view of the conventional MSA antenna is shown in the Fig.1 (b). In this a study of MSA is done by loading different types of EBG, i.e., Uniplanar EBG (UC-EBG) and STAR-EBG. In antenna1 enhancement of bandwidth is done by using UC-EBG and in antenna2 the enhancement of bandwidth is done by using STAR-EBG.



(An ISO 3297: 2007 Certified Organization)

Vol. 3, Issue 5, May 2014

Initially the study is carried out by loading the conducting ground plane of the MSA with high impedance surface UC-EBG cells for bandwidth enhancement by keeping all the parameter of the radiating patch and feeding technique constant. The geometry of the MSAUC-EBG antenna and the single enlarged unit of the UC-EBG cell are shown in the Fig. 2(a). There are 4x4UC-EBG cells with dimension of 9mmx9mm, the parameters s=3mm and t=2mm and g=4mm are shown in Fig. 2(b).

Further the study is carried out by loading the conducting ground plane of the MSA with high impedance surface STAR-EBG cells for bandwidth enhancement by keeping all the parameter of the radiating patch and feeding technique constant. The geometry of the MSASTAR-EBG antenna and the single enlarged unit of the STAR-EBG cell is as shown in the Fig.3 (a). There are 3x3 UC-EBG cells with dimension of 8mmx8mm and a gap between each STAR-EBG cells g=8mm, there are four arms in the STAR-EBG cells each of width x=8mm and the length y=1.5mm are shown in Fig. 3(b).

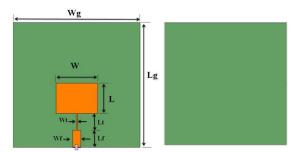


Fig.1 (a) Geometry of top and bottom MSA



Fig.1 (b) Photographic view of top and bottom MSA

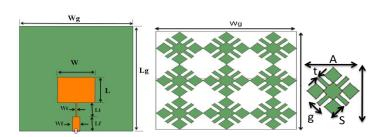




Fig.2 (a) Geometry of MSAUC-EBG & Single enlarged UC-EBG cell Fig.2 (b) Photographic view of top & bottom of MSAUC-EBG

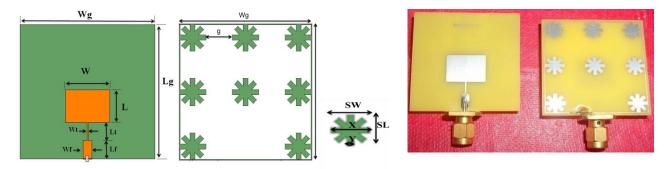


Fig.3 (a) Geometry of MSASTAR-EBG & Single enlarged STAR-EBG cell Fig.3 (b) Photographic view of top & bottom of MSASTAR-EBG



(An ISO 3297: 2007 Certified Organization)

Vol. 3, Issue 5, May 2014

III. EXPERIMENTAL RESULTS

The characteristics of proposed antennas have been experimentally measured with Vector Network Analyzer (Rohde & Schwarz, Germany make ZVK model 1127.28651). The variation of return loss versus frequency characteristics of proposed antennas, MSA, MSAUC-EBG & MSASTAR-EBG are as shown in Fig.4 (a), 4(b) and 4(c). The antenna with EBG i.e., MSAUC-EBG & MSASTAR-EBG are giving multifrequency with increase in bandwidth. From the figure 4(a), it is found that, the antenna MSA resonates at f=5.99GHz. From this figure 4(b), it is found that, the antenna MSA resonates at f=5.99GHz. From this figure 4(b), it is found that, the antenna MSA resonates at f=5.99GHz. From this figure 4(b), it is found that, the antenna MSAUC-EBG operates between 2 to 13 GHz and gives a four bands with f1=2.59GHz, f2=7.84GHz, f3=10.26GHz, f4=12.59GHz. Similarly MSASTAR-EBG operates between 1GHz to 15GHz and gives five bands with f1=1.18GHz, f2=1.79GHz, f3=5.48GHz, f4=10.22GHz, f5=12.25GHz. So the overall bandwidth measured for MSAUC-EBG is 33.35% & gives a size reduction of 59.10% and gives increased gain of 21.3dB,for MSASTAR-EBG is the overall bandwidth is 61.85% and gives the size reduction 81.3% and gives increased gain of 11.43dB. From the results it is clear that by using the EBG on the ground plane there is an increase in bandwidth and size reduction. All the results are reported in table1.

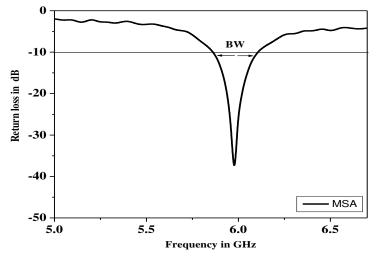
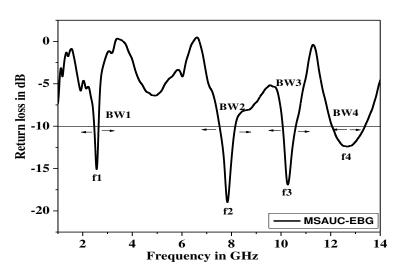


Fig.4 (a) Variation of return loss versus frequency of MSA





(An ISO 3297: 2007 Certified Organization)

Vol. 3, Issue 5, May 2014

Fig.4 (b) Variation of return loss versus frequency of MSAUC-EBG

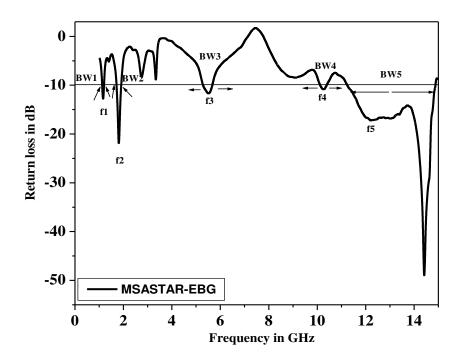


Fig.4 (c) Variation of return loss versus frequency of MSASTAR-EBG

Antenna	Resonant Freq. (GHz)	Return loss (dB)	Bandw idth in MHz	Bandwidth in (%)age	Overall Bandwidth in (%)age	Reduction Size (%)	Gain in dB
MSA	5.99	-37.21	250	4.18	4.18	-	10.36
MSAUC-EBG	2.59 7.84 10.26 12.59	-15.05 -18.97 -16.92 -12.46	25 69 52 124	9.65 8.80 5.06 9.84	33.35	59.10	21.32
MSASTAR-EBG	1.18 1.79 5.48 10.22 12.25	-13.09 -24.02 -11.85 -10.71 -17.30	9 24 42 32 368	7.62 13.40 7.66 3.13 30.10	61.85	81.3	11.43

Table1 .Results of the proposed antennas



(An ISO 3297: 2007 Certified Organization) Vol. 3, Issue 5, May 2014

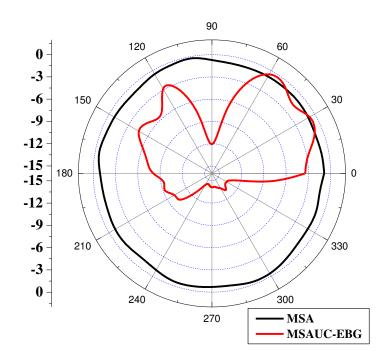


Fig. 5(a) E-plane Radiation pattern of MSA, MSAUC-EBG

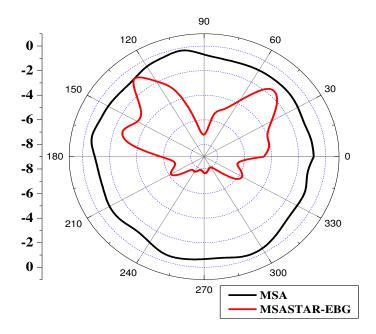


Fig. 5(b) E-plane Radiation pattern of MSA, MSASTAR-EBG www.ijareeie.com



(An ISO 3297: 2007 Certified Organization)

Vol. 3, Issue 5, May 2014

IV. CONCLUSION

From the detailed experimental study, it is concluded that, the by loading EBG cells on the ground plane of the RMSA the antenna gives a increased gain of 21.32dB and bandwidth is enhanced by 33.35% with MSAUC-EBG and virtual size reduction of 21.32%. The RMSA with star EBG gives a enhanced bandwidth 61.85% and gives a highest virtual size reduction of 81.3% and a increase in gain of 11.43dB. The proposed antenna is simple in its structure and uses low cost substrate material. The antenna operates between 1 to 15GHz and gives back lobe reduction in radiation pattern when compared to the RMSA. The proposed antenna may find application in microwave communication systems.

ACKNOWLEDGMENT

The authors would like to convey thanks to the department of science & technology (DST) government of India, New Delhi, for sanctioning vector Network analyzer to this department under FIST project.

REFERENCES

- M.S. Alam, M.T. Islam and N. Misran, "Design Analysis of an Electromagnetic Band Gap Microstrip Antenna", American Journal of Applied Sciences 8 (12): pp 1374-1377, 2011.
- [2] Anamika Singh, Aadesh Arya & Sanjay Sharma "High Gain of C Shape Slotted Microstrip Patch Antenna for Wireless System", International Journal of Applied Engineering Research, Vol.7, No.11 2012.
- [3] Aijaz Ahmed, Yogesh "Electromagnetic Band Gap Coupled Microstrip Antenna for UWB Applications", IOSR Journal of Electronics and Communication Engineering (IOSRJECE) Vol. 2, pp 01-03 Issue 6, Sep-Oct 2012.
- [4] O.Rangarao, M. Grace Priscilla, D.N. Bhushan Babu, J. Naveen, T. Vijay Sundeep, E. Raghu "Effect of EBG Presence on Elliptical Patch Antenna", International Journal of Advanced Research in Computer and Communication EngineeringVol. 2, Issue 4, pp 1892-1895 April 2013.
- [5] Gaurav Kumar Sharma, Narinder Sharma "IMPROVING THE PERFORMANCE PARAMETERS OF MICROSTRIP PATCH ANTENNA BY USING EBG SUBSTRATE" IJRET: International Journal of Research in Engineering and Technology Volume: 02 Issue: pp 111-115, 12 Dec-2013.
- [6] Chandan Kumar Ghosh, Biswarup Rana, S. K. Parui "Performance Enhancement of Microstrip Patch Antenna Array with EBG Structure" IJECT Vol. 2, Issue 4,pp 280-283Oct. - Dec. 2011.

BIOGRAPHY



Savita M Shaka received her M Sc from the department of Applied Electronics from Gulbarga University, Gulbarga in the year 2006 and her M Phil from the same department in year 2008. Currently she is pursuing her Ph.D in the field of Microwave Antennas from the department of Applied Electronics, Gulbarga University, Gulbarga.



Prashant R T received his M Sc from the department of Applied Electronics Gulbarga University, Gulbarga in the year 2011. He worked as a Project Fellow in the UGC sponcerd Major Research Project during the year 2012-2013. Currently he is persuing his Ph. D in the field of Microwave Antennas from the department of Applied Electronics, Gulbarga University, Gulbarga.



Vani R M received her B.E. in Electrical and Electronics from the B.I.ET., Davanagere and M.Tech in Industrial Electronics from S.J.C.E., Mysore, Karnataka. She has received her Ph.D in Applied Electronics from Gulbarga University, Gulbarga, India, in year 2005. She is working as Reader & Head, University Science Instrumentation Center, Gulbarga University, Gulbarga, since 1995. She has more than 85 research publications in national and international reputed journals/Conference proceedings. she presented the research papers in National/ International conferences in India and abroad. She has conducted several courses, workshops for the benefits of

Copyright to IJAREEIE



(An ISO 3297: 2007 Certified Organization)

Vol. 3, Issue 5, May 2014

faculties and field engineers. Her areas of interest are microwave antennas, PC based instrumentation, embedded controllers and Wireless communication. She has one UGC major research project to her credit.



P. V. Hunagund received his M.Sc and Ph.D from the Dept. of Applied electronics, Gulbarga University, Gulbarga, in the year 1982 and 1992 respectively. He is working as professor and chairman of Applied Electronics department, Gulbarga University, Gulbarga. He has more than 25 research publications in national and international reputed journals, more than 85 research publications in international symposium/Conferences. He presented the research papers in National/International conferences in India and abroad. He has guided many Ph.D and M.Phil students. He has three major research projects at his credit.