

(A High Impact Factor, Monthly, Peer Reviewed Journal) Website: <u>www.ijareeie.com</u> Vol. 9, Issue 3, March 2020

IoT Based LPG Leakage Monitoring System by using myRIO-LabVIEW

Bharath prabu.R¹, Divakaran.V², Nagaraj.S³, Rajesh kumar.S⁴ and Seetharaman.R⁵

Student, Department of Instrumentation and Control Engineering, Saranathan College of Engineering,

Trichy, India^{1,2,3,4}

Assistant Professor, Department of Instrumentation and Control Engineering, Saranathan College of Engineering,

Trichy, India⁵

ABSTRACT:MQ gas sensors are used to monitor the presence of hazardous gases. In this paper, we use MQ-2 gas sensor to monitor the leakage of LPG and the data can be accessed from remote location using IoT. National instruments LabVIEW is used as a software for simulation and MQ-2 sensor is interfaced with the myRIO.

KEYWORDS:NI LabVIEW, myRIO, MQ-2 sensor, IoT.

I.INTRODUCTION

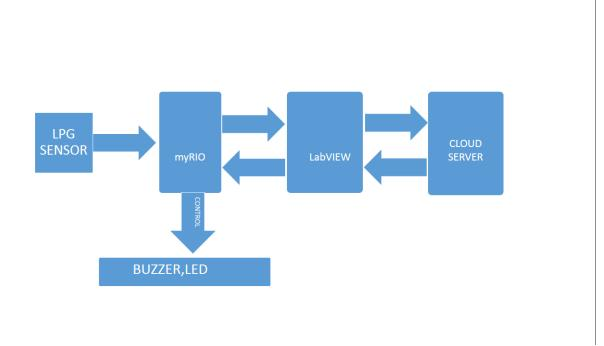
LPG leakage may cause fire accidents in home so it is very necessary to make safety precautions in home. The main constituent of LPG is butane and propane. MQ-2 gas sensor is more sensitive to butane, hence we use MQ-2 gas sensor to monitor the LPG leakage. The change in resistance changes the voltage across the sensor and this voltage can be read by myRIO. [1] "Monitoring of Industrial Process Parameters using LabVIEW" used MQ-6 and MQ-2 for measuring LPG, Smoke respectively .In our system, we use MQ-2 for monitoring Butane gas because it is more sensitive to Butane and MQ-135 for measuring smoke. [2] tells about the air pollution monitoring and forecasting system. [3] is the datasheet of MQ2 sensor. [4] tells about the LabVIEW Based Remote Monitoring and Controlling of Wireless Sensor Node for LPG Gas Leakage Detection. [5] tells about the IoT based Gas Leak Detection Device. [6] tells about the Gas Leakage Detection Based on IoT. [7] tells about the LPG Monitoring and Leakage Detection System. In our proposed system, We interfaced MQ2 sensor with myRIO for monitoring the LPG. The LED will glow according to the given limits like safe and hazard. We can also monitor the LPG value by using a LCD, Quickstart server.

II.METHODOLGY

Input is obtained from the MQ2 sensor and then feed that value to the myRIO, which is interfaced with the LabVIEW and controls the output devices like buzzer, LED. LabVIEW and myRIO are then interfaced with the quickstart cloud server. The output can be obtained by using LED and buzzer and also obtained from remote location by using the Quick start server.



(A High Impact Factor, Monthly, Peer Reviewed Journal) Website: <u>www.ijareeie.com</u> Vol. 9, Issue 3, March 2020



III.SENSOR IDENTIFICATION

MQ-2 LPG SENOR

MQ-2 gas sensor is very useful in detecting LPG gas leakage detection in both home and industries .It simply uses a voltage divider network to detect the concentration of gases, The analog voltage provided by the sensor changes proportional to the concentration of the gas which is exposed to it, Greater the concentration of gas it gives higher output voltage ,lower the gas concentration it gives a lower output voltage. It has the range between 300 and 10,000 ppm (parts per million). The ppm range of the LPG gas and the butane gas is between 1600 and 10,000ppm.



Figure: 1 MQ2 LPG sensor



(A High Impact Factor, Monthly, Peer Reviewed Journal)

Website: www.ijareeie.com

Vol. 9, Issue 3, March 2020

IV.EXPERIMENTAL WORK

We use three conditions for LPG gas leakage namely 1) safe, 2) moderate, 3) hazard, according to which control elements like buzzer, LED are used. The concentration of butane is in the range between 1,600 to 10,000 which is estimated as IDLH(Immediate Danger to Life of Health) Value. The IDHL values are developed by the National Institute for occupational safety and Health (NIOSH) in terms of concentration in PPM(Parts Per Million).

1

| Parameter | Safe | Moderate | Hazard |
|-----------|----------|--------------|-----------------|
| LPG GAS | 0 to 300 | 301 to 1,600 | 1,600 to 10,000 |
| | ppm | ppm | ppm |

TABLE 1: Different ranges of the LPG leakage.

From the table 1, if there is no presence of LPG then the green light glows and when there is a leakage in the LPG, red light glows and the buzzer gets activated. we are planning to fix the indicator LED and the buzzer to the next room of LPG container or cylinder. So, that we can eliminate the spark from the control devices. Otherwise, this spark during the presence the LPG can cause a fire accident. The digital signals from the myRIO controller is used to control the LED and buzzer.

The main constituent of LPG is butane and propane. The butane concentration is between 1,600 to 10,000,if the MQ-2 detects the concentration from these ranges LPG leakage is confirmed. It is programmed in such a way if the concentration in PPM increase above the 1,600 value, The hazard case will get activated and the red LED and buzzer will set to be "ON" thus indicating the presence of LPG gas.




Figure: 2 LabVIEW Front panel diagram



(A High Impact Factor, Monthly, Peer Reviewed Journal) Website: <u>www.ijareeie.com</u> Vol. 9, Issue 3, March 2020




Figure: 3 Experimental setup of the LPG monitoring system.



(A High Impact Factor, Monthly, Peer Reviewed Journal) Website: <u>www.ijareeie.com</u> Vol. 9, Issue 3, March 2020

V. RESULT AND DISCUSSION

In the fig 4, it shows the graph of time Vs ppm.

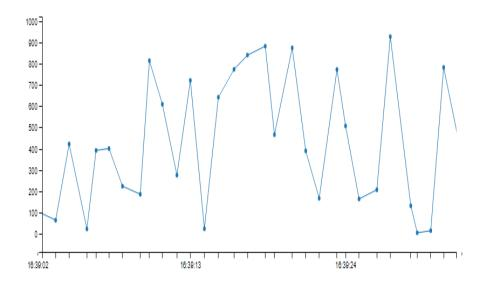


Figure: 4 LPG output obtained in the Quickstart server.

The output is obtained with help of LED, buzzer and LCD. In order to receive the data from a remote location Quick strat server is used. We use a device id for the myRIO device. By entering that device id in the Quickstart server, we can obtain the LPG leakage monitored from the myRIO in the Quick start cloud server at any time. Both Graphical and numerical value can be obtained from the Quick start

VI.CONCLUSION

We have developed a system in which LPG leakage is monitored by using LabVIEW. We have set a limit to the LPG value. If the value exceeds the given limit, then there is an alert. So, that we can reduce the fire accidents. We can also monitor the LPG leaked value from the server.

REFERENCES

- Raj Thummar, Kalpesh Chudasama, Raj Koshiya and Dilip Odedara "Monitoring of Industrial Process Parameters using LabVIEW" International Journal of Current Engineering and Technology, Vol.6, No.6 (Dec 2016)
- [2] Vishakha Dhoble, Nikita Mankar, Supriya Raut, Meenakashi Sharma, "IOT Based Air Pollution Monitoring and Forecasting System Using ESP8266" International Journal of Scientific Research in Science, Engineering and Technology | Volume 4 | Issue 7.
- [3] Datasheet of MQ-2 Butane sensor.
- [4] L.P.Deshmukh, T.H.Mujawar, M.S.Kasbe, S.S.Mule, J.Akhtar, N.N.Maldar" A LabVIEW Based Remote Monitoring and Controlling of Wireless Sensor Node for LPG Gas Leakage Detection" International Symposium on Electronics and Smart Devices November 29-30, 2016.
- [5] Metta Santiputri, Muhammad Tio "IoT-based Gas Leak Detection Device". 978-1-5386-8066-7/18/\$31.00 ©2018 IEEE.

[7] Shruthi Unnikrishnan, Mohammed Razil, Joshua Benny, Shelvin Varghese and C.V. Hari "LPG Monitoring and Leakage Detection System" presented at the IEEE WiSPNET 2017 conference.

^[6] Suma V, Ramya R Shekar, Akshay Kumar A "Gas Leakage Detection Based on IoT". Proceedings of the Third International Conference on Electronics Communication and Aerospace Technology [ICECA 2019].