

International Journal of Advanced Research in Electrical, Electronics and Instrumentation Engineering An ISO 3297: 2007 Certified Organization Volume 5, Special Issue 1, March 2016

National Conference on Recent Trends in Electronics and Instrumentation Engineering (NCRTE 2K16)

1st& 2nd March 2016

Organized by

Department of Electronics & Instrumentation Engineering, Adhiyamaan College of Engineering, Hosur, Tamilnadu, India

A Novel Model Based Controller for Polymer Extrusion Process

S. Siva Subramanian¹, M. Thirumarimurugan², Shruthi.C.Nair³, G.Sowndarya³, G.Swathy³

Assistant Professor, Department of EIE, Adhiyamaan College of Engineering, Hosur, Tamil Nadu, India¹

Department of Chemical Engineering, Coimbatore Institute of Technology, Coimbatore, Tamil Nadu, India²

UG Student, Department of EIE, Adhiyamaan College of Engineering, Hosur, Tamil Nadu, India³

ABSTRACT: In this paper we are designing controllers to maintain the average melt temperature of polymer extrusion process. The basic technique of processing polymeric materials for controlling the melt temperature for obtaining high quality extruded products is known as extrusion. Therefore maintaining the melt temperature is an important concern for high quality products. It is known that melt temperature varies based on the radial position of the die, hence point based measurement is not used since it has limited performance. A novel model based control has been proposed then for the control of melt temperature with the help of profile prediction sensor and fuzzy logic controller. The result shows that it gives the average melt temperature in the case of temperature variance. Therefore, this would be an alternative to point based measurements for present industry.

KEYWORDS: Fuzzy logic controller, melt temperature, model based controller, polymer extrusion process, PID controller.

I. INTRODUCTION

Extrusion is one of the main methods of processing polymeric materials and this process is involved in final production of polymeric materials such as pipes, films, tubes, rods etc. The screw is said to be the major component of an extrusion machine and it has been divided into three functional zones based on the operations of the machine which is shown (1).

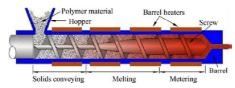


Fig.1:Functional/geometrical zones of a single screw extruder.

The transition points between the extruder are said to be dependent to screw speed, pressure, temperature and also the polymer type. There are two type of polymer extruders used in present industry, that is, continuous and batch extruders. Continuous extruders are the one that is mostly used in present industries but they give poor performance. Hence, this study is focused on the continuous extruders' development. Among continuous extruders, we have single screw continuous extruder, which is widely used because of their simple operation, low costs, reliability and their ability to generate pressure. The other is the Twin-screw extruders are generally used in industries, where the applications such as mixing, compounding or in the reaction of polymeric materials. In future, multi-extruders would be researched for the extension of controller's operation.

II. CONTROL OF MELT TEMPERATURE

The melt temperature is predicted with the help of sensor and it is combined with the control of decision making mechanism for novel model based controller design which is shown (1)



An ISO 3297: 2007 Certified Organization

Volume 5, Special Issue 1, March 2016

National Conference on Recent Trends in Electronics and Instrumentation Engineering (NCRTE 2K16)

1st& 2nd March 2016

Organized by

Department of Electronics &Instrumentation Engineering, Adhiyamaan College of Engineering, Hosur, Tamilnadu, India

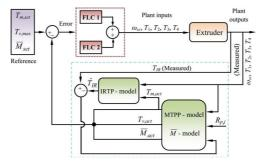


Fig.2:Structure of the proposed soft sensor to predict the melt temperatureprofile across the extruder output melt flow in real-time.

Both the fuzzy logic controllers' output adjusts the manipulated variable for maintaining the thermal stability at their limits while the required mass flow rate is achieved at each screw speed. As figure-2 shows the soft sensor provides two models. One is for measuring the melt temperature and hence said to be as melt temperature profile prediction (MTPP) model which takes six inputs. The inputs are said to be screw speed (ω sc), the radial position across the melt flow (Rp,j) and temperature of 1-4 extruder barrel zones (T1-T4). The predicted and measured IR temperature is also taken as the input to this model. The other model is said to be the IR temperature prediction (IRTP) model which takes all the six inputs and it also predicts the melt temperature at 15 different radial positions by the IR temperature sensor.

III. TEMPERATURE CONTROL MODEL

Step response method is obtained based on the transient response tests. Step input is generally given as input to the transfer function of the system. This represents the unit step response of the system (2).

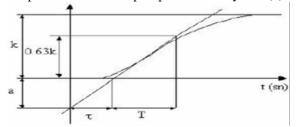


Fig3:Unit step response of a typical industrial process

Here K is said to be as static gain, \Box is apparent time delay and T is said to be the apparent time constant and the transfer function of the system is named as G(s). The polymer extrusion process generally uses the first order transfer function. The parameters of the equations are K=0.92, T=144S and τ =10seconds.

$$G(s) = \frac{\kappa}{1+ST} e^{-s\tau}$$
(1)

$$G(s) = \frac{0.92}{1+144S} e^{-10s}$$
(2)

IV. DESIGN OF PI CONTROLLER

PI controller is designed to ensure that the desired temperature gets maintained by regulating it, so that it maintains the operating points in the case of disturbances, set points and noise. The PI controller has a set of gain values such as Proportional gain (Kp) and Integral gain (Ki) whose values are obtained by the method of Zeigler-Nicholas method and Cohen-coon method.



An ISO 3297: 2007 Certified Organization

Volume 5, Special Issue 1, March 2016

National Conference on Recent Trends in Electronics and Instrumentation Engineering (NCRTE 2K16)

1st& 2nd March 2016

Organized by

Department of Electronics &Instrumentation Engineering, Adhiyamaan College of Engineering, Hosur, Tamilnadu, India

V. DESIGN OF PID CONTROLLER

Designing of PID controller is similar to that of the PI controllers except that the PID controller has an extra gain value, that is, the derivative gain (Kd). The gain values of PID such as Kp (Proportional Gain), Ki (Integral Gain) and Kd (Derivative Gain) are obtained using the Zeigler-Nicholas method and Cohen-coon method.

Type of controller	Кр	Ki	Kd
PI	12.6	0.378	-
PID	16.8	0.84	84

Type of controller	Кр	Ki	Kd
PI	14.08	0.48	-
PID	20.95	0.87	75.23

Table 1:Zeigler-Nicholas method

Table 2:Cohen and Coon method

VI. DESIGN OF FLC

The Fuzzy-Logic controller is widely used for process control applications. The fuzzy logic controller is designed with the help of framed rules. This controller mainly improves the behavior of the response and also the efficiency of the process. The inputs of the fuzzy logic controller are given by means of membership functions which are known to be as fuzzy sets. The process which converts the crisp quantity into fuzzy values is known as fuzzification and its vice versa is the defuzzification.

e/ce	NB	NS	2	PS	PB
e/ce NB	NB	NB	NB	NS	2
NS	NB	NS	NS	2	PS
2	NB	NS	2	PS	PB
PS	NS	Z	PS	PS	PB
PB	2	PS	PB	PB	PB

Table 3

The above tabular column shows the fuzzy rules used in designing the fuzzy logic controller.



Volume 5, Special Issue 1, March 2016

National Conference on Recent Trends in Electronics and Instrumentation Engineering (NCRTE 2K16)

1st& 2nd March 2016

Organized by

Department of Electronics & Instrumentation Engineering, Adhiyamaan College of Engineering, Hosur, Tamilnadu, India

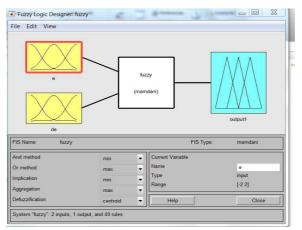


Fig.3: Membership function of fuzzy logic controller

This shows the member function used in fuzzy logic controller.

An ISO 3297: 2007 Certified Organization




Fig.4: Error range of FLC




Fig.5: Range of change in error




Fig.6: Output range

These figures show the error, change in error and output ranges of fuzzy logic controller.



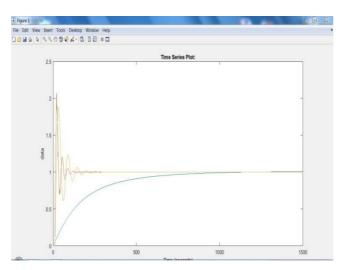
Volume 5, Special Issue 1, March 2016

National Conference on Recent Trends in Electronics and Instrumentation Engineering (NCRTE 2K16)

1st& 2nd March 2016

Organized by

Department of Electronics &Instrumentation Engineering, Adhiyamaan College of Engineering, Hosur, Tamilnadu, India



VII. RESULT

Fig.7: Response of PI, PID and FLC

The above is the response of PI, PID and fuzzy logic controllers designed in MATLAB simulink. And the results are compared with the help of their response.

VIII. CONCLUSION

This paper has demonstrated that the design, analysis and suitability of temperature response control model for plastic extrusion of PI, PID and Fuzzy logic control. A comparative study of performance of PI PID and Fuzzy logic controller is studied. It uses Matlab/Simulink for simulation. From the observations above, it shows that PID gives much better response.

REFERENCES

- 1) ChamilAbeykoon, *A novel model based controller for polymer extrusion process*, VOL. 22, NO. 6, DECEMBER 2014
- 2) Prabhat Kumar Mahto, Rajendra Murmu, Temperature *control for plastic extrusion process*, DOI:10.15680/JJIRSET.2015.0407052
- 3) D. V. Rosato, Extruding Plastics—A Practical Processing Handbook.New York, NY, USA: Springer-Verlag, 1998.
- P. D. Coates, "In-line Theological measurements for extrusion process control," *Trans. Inst. Meas. Control*, vol. 28, no. 1, pp. 10–16, 1995.
 M. A. Spalding and K. S. Hyun, "Troubleshooting mixing problems in Single-screw extruders," *SPE ANTEC Tech. Papers*, vol. 1, pp. 229–233.2003.
- B. H.Maddock, "A visual analysis of flow and mixing in extruder screws," SPE J., vol. 15, no. 5, pp. 383–389, 1959.
- 7) C. Rauwendaal, *Polymer Extrusion*, 4th ed. Munich, Germany: Hanser,2001.

An ISO 3297: 2007 Certified Organization

- 8) D. Fingerle, "Autogenic melt temperature control system for plastic extrusion," J. Elastomers Plast., vol. 10, no. 4, pp. 293–310, 1978.
- 9) S. Dormeier, "Digital temperature control—A way to improve the extrusion process," *SPE ANTEC Tech. Papers*, pp. 216–219, 1979.
- C. Muhrer, C. Guerrero, and W. I. Patterson, "Extruder temperature behaviour," SPE ANTEC Tech. Papers, pp. 95–98, 1983.
- D. Chan and L. J. Lee, "Dynamic modelling of a single screw plasticating extruder," SPE ANTEC Tech. Papers, pp. 77–80, 1984.
- 12) D. Chan, R. W. Nelson, and L. J. Lee, "Dynamic behaviour of a single screw plasticating extruder—Part II: Dynamic modelling," *Polymer Eng.Sci.*, vol. 26, no. 20, pp. 152–161, 1986