

## International Journal of Advanced Research in Electrical, Electronics and Instrumentation Engineering

(An ISO 3297: 2007 Certified Organization)

Vol. 3, Issue 12, December 2014

# Particle Swarm Optimization by Natural Exponent Inertia Weight for Economic load Dispatch

Mohd Javed Khan<sup>1</sup>, Hemant Mahala<sup>2</sup>

M.Tech Scholar, Department of Electrical and Electronics Engineering, Oriental Institute of Science and Technology,
Bhopal, M.P, India<sup>1</sup>

Associate Professor, Department of Electrical and Electronics Engineering, Oriental Institute of Science and Technology, Bhopal, M.P, India<sup>2</sup>

**ABSTRACT**: In this paper ,various inertia weight strategy particle swarm optimization is used to obtain the optimal power dispatch for 6 unit generator system with constraints satisfaction and minimizing the operating cost. The results are compared among classical Particle Swarm Optimization(CPSO),e1PSO, e2PSO methods. The numerical results affirmed the robustness and proficiency of proposed approach over other existing method.

KEYWORDS: E1-PSO, E2-PSO, Economic load dispatch, PSO, Inertia weight, Prohibited operating zones.

#### **I.INTRODUCTION**

The economic load dispatch (ELD) of power generating units has always occupied an important position in the electric power industry. The primary objective of ELD is to schedule the committed generating units output so as to meet the required load demand at minimum cost satisfying all unit and system operational constraints. The optimal ELD should meet load demand, generation limit, ramp rate, prohibited operating zone,[1,2] etc. For solving economic load dispatch various conventional methods like bundle method[3], non linear programming, mixed integer linear programming [4-7], dynamic programming[5], quadratic programming [6], Lagrange relaxation method [8], network flow method [9], direct search method [10] are used to solve such problems. When compared with the conventional (classical) techniques[10-11], modern heuristic optimization techniques based on operational research and artificial intelligence concepts, such as evolutionary algorithms [12-13], simulated annealing [14,15], artificial neural networks [16-18], and taboo search [19,20] have been given attention by many researchers due to their ability to find an almost global optimal solution for ELD problems with operation constraints. ELD problem is non linear, non convex type with multiple local optimal point due to the inclusion of valve point loading effect, multiple fuel options with diverse equality and inequality constraints. Dynamic programming method is one of the approaches to solve the non-linear and discontinuous ELD problem, but it suffers from the problem of "curse of dimensionality" or local optimality. Thus the conventional methods have failed to solve such problems as they are sensitive to initial estimates and converge into local optimal solution and computational complexity. Modern heuristic optimization techniques based on operational research and artificial intelligence concepts, such as simulated annealing[14-15], evolutionary programming [13], genetic algorithm, tabu search [19-20], neural network, particle swarm optimization provides better solution.

The PSO originally developed by Eberhart and Kennedy in 1995[25], is a population based stochastic algorithm. The PSO is an evolutionary optimization tool of swarm intelligence field based on a swarm (population), where each member seen as a particle and each particle is a potential solution to the problem under analysis. Each particle in PSO has a randomized velocity associated to it, which moves through the space of the problem, and implements the simulation of social behavior. PSO however, allows each particle to maintain a memory of the best solution that it has found and the best solution found in the particle's neighborhood is swarm. The main advantage of PSO algorithm is summarized as: simple concept, easy implementation, robustness to control parameters, and computational efficiency when compared with mathematical algorithms and other heuristic optimization techniques. PSO can be easily applied to nonlinear and non-continuous optimization problem.



## International Journal of Advanced Research in Electrical, Electronics and Instrumentation Engineering

(An ISO 3297: 2007 Certified Organization)

Vol. 3, Issue 12, December 2014

#### II. ELD PROBLEM FORMULATION

PSO can be formulated as single objective and multi objective problem which are nonlinear and non-convex in nature. Single objective problem can be formulated as Economic Cost Dispatch (ECD) without valve point loading effect[28,30,32]. ECD with valve point loading effect and multiple fuel option (ECD-VPL-MF)[31,32]. Multi-objective formulation includes combined emission economic dispatch CEED [19,14,21], multi-area emission economic dispatch MAEED [29,30], power generation under different utilities [22].

#### III. OBJECTIVE FUNCTION

The objective of ELD problem is the minimization of total generation cost considering equality and inequality constraints.

#### Single objective problem formulation

Followings are under single objective functions.

- Economic cost function
- Economic cost function with valve point loading effect.

The single objective problem can be formulated as fuel cost function or emission of green house gases as an objective function. These equations can be represented as quadratic polynomial of generated power. To get more precise practical results, fuel cost function modified with the inclusion of valve point loading effect and multiple fuel option.

#### III.A. SIMPLIFIED ECONOMIC COST FUNCTION

Simplified economic load dispatch problem can be represented by quadratic function as mentioned in eqn. 1  $F_T = \sum_{i=1}^n Fi(Pi) \tag{1}$   $F_i(P_i) = a_i + b_i P_i + c_i P_i^2 \tag{2}$  Where  $F_T$ : total generating cost;  $F_i$ : cost function of  $i^{th}$  generation unit;  $a_i$ ,  $b_i$ ,  $c_i$ , : cost coefficient of generator i;  $P_i$ :

Where  $F_T$ : total generating cost;  $F_i$ : cost function of i<sup>th</sup> generation unit;  $a_i$ ,  $b_i$ ,  $c_i$ , : cost coefficient of generator i;  $P_i$  power of generator i; n: number of generator.

#### IV. PARTICLE SWARM OPTIMIZATION (PSO)

Particle swarm optimization is a population based stochastic search algorithm which most recent developments in the category combinatorial meta-heuristic optimization. It was first introduced by Kennedy and Eberhart in 1995 [25] as a new heuristic method. The original objective of their research was to graphically model the social behavior of bird flocks and fish schools. But this original version can only handle the nonlinear continuous optimization problems. Further advancement in this PSO algorithm cam explore the global optimal solution of complex problems of engineering. Amongst various versions of PSO most familiar version was proposed by Shi and Eberhart. The key attractive feature of PSO is its simplicity as it involves only two model Eqs. In PSO, the co-ordinates of each particle represent a possible solution called particles associated with position and velocity vector. At each iteration particle moves toward a optimum solution, through its present velocity, personal best solution obtained by themselves so far and global best solution obtained by all particles. This whole mechanism was based on natural creatures which behave as a Swarm, which exchanges previous experiences among themselves. PSO as an optimization tool provides a population based search procedure in which individuals called particles change their position with time. In a PSO system, particles fly around in a multi dimensional search space. During flight each particles adjust its position encountered by itself and its neighbours.

In the multi-dimensional space where the optimal solution is sought, each particle in the swarm is moved toward the optimal point by adding a velocity with its position. The velocity of a particle is influenced by three components, namely, inertial, cognitive, and social. The inertial component simulates the inertial behaviour of the bird to fly in the previous direction. The cognitive component models the memory of the bird about its previous best position, and the social components models the memory of the bird about the best position among the particles. The particle moves around the multidimensional search space until they find the optimal solution. The modified velocity of each agent cam be calculated using the current velocity and the distance form Pbest and Gbest as given below.



### International Journal of Advanced Research in Electrical, **Electronics and Instrumentation Engineering**

(An ISO 3297: 2007 Certified Organization)

#### Vol. 3, Issue 12, December 2014

In a physical d dimensional search space, the position and velocity of the particle are represented as the vectors of  $X_i = [X_{i1}, X_{i2}, X_{i3,....} X_{id}]$  and

 $V_i = [V_{i1}, V_{i2}, V_{i3}, \dots, V_{id}]$  in the PSO algorithm. Let,  $P_{besti} = [X_{i1pbest}, X_{i2pbest}, \dots, X_{idpbest}]$  and

 $G_{best} = [\ X_{1gbest},\ X_{2gbest},......X_{ngbest}]$  be the best position of particle i and its neighbours best position so far respectively. The modified velocity and the distance from  $P_{besti}$  and  $G_{best}$  as follows:

$$V_i^{k+1} = (V_i^{k} * \omega + C_1 * R_1 * (P\_best(i) - X_i^{k}) + C_2 * R_2 * (G\_best - X_i^{k}))$$
(4)

$$X_{i}^{k+1} = X_{i}^{k} + V_{i}^{k+1}$$
 (5)

Where  $V_i^k$ : velocity of particle I at iteration k;  $\omega$ : inertia weight factor;  $C_1$ ,  $C_2$  acceleration coefficient;  $R_1$ ,  $R_2$ : uniformly distributed random number between 0 and 1; position of  $X_i^k$  particle i at k iteration; P\_best: best position of particle i until iteration k; G\_best: best position of the group until iteration k; k: constriction factor.

In this velocity updating process, the value of the parameters such as  $\omega$ ,  $C_1$ ,  $C_2$ , K should be determined in advance

$$\omega = \omega_{\text{max}} - \frac{(\omega_{\text{max}} - \omega_{\text{min}})\text{iter}}{\text{iter_max}}$$
(6)

Where C1 = C2 = 0.01,

 $\omega_{\text{max}}$  : final inertia weight:  $\omega_{min}$ : initial inertia weight; iter: current inertia number;

iter max: maximum iteration number.

The value of  $\omega$  is considered by the equation

$$\omega (t) = \omega_{\min} + (\omega_{\max} + \omega_{\min}). e^{\frac{i \text{termax}}{10}}$$
The value of  $\omega$  in e? PSO is considered by the equation (7)

The value of ω in e2 PSO is considered by the equation

$$\omega(t) = \omega_{\min} + (\omega_{\max} + \omega_{\min}) \cdot e^{-\left[\frac{\text{iter}}{\frac{\text{iter}}{4}}\right]^2}$$
(8)

Suitable selection of inertia weight in above equation provides a balance between global and local explorations, thus requiring less number of iterations on an average to find a sufficient optimal solution. As originally developed, inertia weight often decreases linearly from about 0.9 to 0.4 during a run.

The algorithmic steps involved in particle swarm optimization technique are as follows;

- 1) Select the various parameters of PSO.
- 2) Initialize a population of particles with random positions and velocities in the problem space.
- 3) Evaluate the desired optimization fitness function for each particle.
- For each individual particle, compare the particles fitness value with its P<sub>best</sub> value, then set this value as the P<sub>best</sub> for agent i.
- 5) Identify the particle that has the best fitness value. The value of its fitness function is identified as G<sub>best</sub>.
- 6) Compute the new velocity and positions of the particles according to velocity equation
- 7) Repeat steps 3-6 until the stopping criterion of maximum generations is met.

#### V. STUDY SYSTEM

To assess the efficiency of the proposed pso, it has been applied to ELD problem by considering test system. The data are given by selvakumar and thanushkodi (2007) and Gaing (2003) and are widely used as benchmarks in this field, and are used in many other research groups.

The result obtained by each pso varients are compared with other pso reported in the literature.

Case system: The input data of six generator system 26 buses and 46 transmission lines and total demand is set as 1263MW, . The data are as follows

| UNIT | Pi min (MW) | Pi max (MW) | $a_i(\$/MW^2)$ | bi(\$/MW) | Ci(\$) |
|------|-------------|-------------|----------------|-----------|--------|
| 1    | 100         | 500         | 0.0070         | 7         | 240    |
| 2    | 50          | 170         | 0.0095         | 10        | 200    |
| 3    | 80          | 200         | 0.0090         | 8.5       | 220    |
| 4    | 50          | 150         | 0.0090         | 11        | 200    |
| 5    | 50          | 190         | 0.0080         | 10.5      | 220    |
| 6    | 50          | 120         | 0.0075         | 12        | 190    |



## International Journal of Advanced Research in Electrical, Electronics and Instrumentation Engineering

(An ISO 3297: 2007 Certified Organization)

Vol. 3, Issue 12, December 2014

#### VI. TEST RESULTS AND ANALYSIS

In order to find out effectiveness and superiority of PSO. The test results are compared with the results obtained by each other. To make the results comparable, the same number of population and iterations are used in this paper. The test was carried out in MATLAB software in each case study, 50 independent runs were made for each of the optimization methods. The parameters of CPSO are selected as following:  $C1=C2=0.01, W_{max}=0.9$  and  $W_{min}=0.4$ . The population size was taken different upto 500.

#### VII. OPTIMAL COST AND GENERATION AT VARIOUS PSO STRATEGY

Table 1. Comparison of various results of output power and their cost of generation using PSO

#### VIII. GRAPHS OUTPUT FOR CONVERGENCE VERSUS ITERATION FOR CPSO

| Unit power output  | CPSO     | e1PSO     | e2PSO    |
|--------------------|----------|-----------|----------|
| P1                 | 446.68   | 446.72    | 446.62   |
| P2                 | 171.25   | 171.35    | 171.18   |
| P3                 | 264.13   | 264.05    | 264.00   |
| P4                 | 125.18   | 124.95    | 125.04   |
| P5                 | 172.15   | 172.11    | 171.86   |
| P6                 | 83.62    | 83.74     | 83.90    |
| Total power output | 1263.00  | 1263.00   | 1263.00  |
| Total cost (\$/h)  | 15274.93 | 15273.565 | 15273.55 |




Fig.3: For population size=20




Fig 4: For population size =




Fig 5: for population size = 500

#### VIII. A. GRAPHS OUTPUT FOR CONVERGENCE VERSUS ITERATION FOR E1-PSO




Fig.6: For population size=20




Fig 7: For population size = 100




Fig 8: For population size = 500




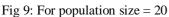
## International Journal of Advanced Research in Electrical, Electronics and Instrumentation Engineering

(An ISO 3297: 2007 Certified Organization)

Vol. 3, Issue 12, December 2014

#### VIII.B. GRAPHS OUTPUT FOR CONVERGENCE VERSUS ITERATION FOR E2-PSO








Fig 10: For population size = 100




Fig 11: For population size = 500

#### IX. CONCLUSION

In this paper, an iteration pso algorithm is applied to solve eld problem with cost function with constraints of the prohibited zones. Three variants of pso is applied and results are carried out, which is found to be satisfactory.

#### **REFERENCES**

- [1] Wood AJ, Wollenberg BF. Power generation operation and control. New York: John Wiley & Sons; 1984
- [2] Chaturvedi K.T., Pandit M., Shrivastava L. "Self organizing hierarchical particle swarm optimization for non convex economic dispatch". *IEEE Transaction on power system*,23(3), 1079-1087
- [3] Ozyon, S., Yasar, C., Temurtas, H. "Particle swarm optimization algorithm for the solution of nonconvex economic dispatch problem with valve point effect". *IEEE -2011*,Vol (I) Page 101-105...
- [4] **Selvakumar A, Thanushkodi K**, "A new particle swarm optimization solution to nonconvex economic load dispatch problems" (2007), *IEEE Transactions on Power Systems*, (2007); Vol 22:1,Page 42-51.
- [5] Wang L, Chanan S. "Reserve constrained multiarea environmental/economic dispatch based on particle swarm optimization with local search". Engineering Application of Artificial Intelligence Science Direct 2008.
- [6] Mahor A, Prasad V, Ragnekar S, "Economic dispatch using particle swarm optimization: A review" Renewable and sustainable energy reviews, (2009), vol 13, Page 2134-2141
- [7] Roy R, Ghoshal SP, "A novel crazy swarm optimized economic load dispatch for various types of cost functions", Electrical Power and Energy Systems; Vol 30: page 242–253.
- [8] Cohelo SL, Lee SC, "Solving economic load dispatch problems in power system using chaotic and Guassian particle swarm optimization approaches," Electrical Power and Energy Systems;30:297–307.
- [9] Khamsawang S, Boonseng C, Pothiya S. "Solving the economic dispatch problem with tabu search algorithm". In: *IEEE International Conference on Industrial Technology* 2002, Bangkok, Thailand. Page. 274–8.
- [10] **Jeyakumar DN, Jayabarathi T, Raghunathan T**, "Particle swarm optimization for various types of economic load dispatch problems," *Electrical Power & Energy System*; Vol 28: Page 36–42.
- [11] **Jiejin C, Xiaoqian M, Lixiang L, Haipeng P,** "Chaotic particle swarm optimization for economic load dispatch considering the generator constraints", *Energy Conversion & Management*; Vol 48: Page 645–653
- [12] Walters DC, Sheble B. Genetic algorithm of economic dispatch with valve point effect. IEEE Trans power syst 1993; Vol 8(3): page 1325-32.
- [13] **Pereira- Neto A, Unsihuay C, Saavedra OR**. Efficient evolutionary strategy optimization procedure to solve the non convex economic dispatch problem with generator constraints. *IEEE Proc Gener Transm Distrib* 2005; Vol 152(5): page 653-60.
- [14] Wong KP, Wong YW. Genetic and genetic/simulated-annealing approaches to economic dispatch. *IEEE Proc Gener Transm Distrib* 1994;Vol141(5): page 507–13.
- [15] **Papiya Dutta**, **A.K.Sinha** IIT Kharagpur Professor, "Environmental Economic Dispatch constrained by voltage stability using PSO" IEE ICIT 2006, IIT Kharagpur- pp. 1879-1884, 2006.
- [16] **Kumar J, Seble GB**. Clamped state solution of artificial neural network for real-time economic dispatch. *IEEE Trans Power Syst 1995*; Vol10(2): page 925–1.
- [17] Yalcinoz T, Short MJ. Neural network approach for solving economic dispatch problem with transmission capacity constraints. *IEEE Trans Power Syst 1998*; Vol 13(2): page 307–13.
- [18] **Da Silva IN, Nepomuceno L, Bastos TM**. An efficient Hopfield network to solve economic dispatch problems with transmission system representation. *Electr Power Energy System*. Vol 26(9): page 733–8.
- [19] **Aravindhababu P, Nayar KR**. Economic dispatch based on optimal lambda using radial basis function network. Electr Power Energy Syst 2002;24(7): page 551–6.
- [20] Lin WM, Chen FS, Tsay MT. An improved tabu search for economic dispatch with multiple minima. IEEE Trans Power Syst 2002;17(1): page 108–12
- [21] **Khamsawang S, Boonseng C, Pothiya S**. Solving the economic dispatch problem with tabu search algorithm. In: IEEE International Conference on Industrial Technology 2002, Bangkok, Thailand. page. 274–8.
- [22] Wong KP, Wong YW. Genetic, genetic-simulated annealing approaches to economic dispatch. *IEEE Proceedings of the Control Generation Transmission and Distribution 1994*;Vol 141(5): 507–13.



## International Journal of Advanced Research in Electrical, Electronics and Instrumentation Engineering

(An ISO 3297: 2007 Certified Organization)

#### Vol. 3, Issue 12, December 2014

- [23] Wong KP, Wong YW. Short term hydro-thermal scheduling part-I simulated annealing approach. *IEE Proceedings of the Generation Transmission and Distribution* 1994;Vol497–501.
- [24] **Basu M**. A simulated annealing based goal attainment method for economic emission load dispatch of fixed head hydrothermal power systems. *International Journal of Electrical Power and Energy Systems* 2005; Vol27(2):147–53.
- [25] **Kennedy J, Eberhart R**. Particle swarm optimisation. In: *Proceedings of the IEEE International conference of neural network (ICNN'95)*, Vol. IV; 1995. page. 1942–8.
- [26] **Talaq JH, Ferial, EI-Hawary ME**. A summary of environmental/economic dispatch algorithms. *IEEE Transaction on Power System 1994*; Vol 9.
- [27] **Cohelo SL, Lee SC**, Solving economic load dispatch problems in power system using chaotic and Guassian particle swarm optimization approaches, Electrical Power and Energy Systems; Vol 30: Page297–307.
- [28] **Roy R, Ghoshal SP**, A novel crazy swarm optimized economic load dispatch for various types of cost functions, *Electrical Power and Energy Systems*; Vol 30: page 242–253.
- [29] **Jiejin C, Xiaoqian M, Lixiang L, Haipeng P,** Chaotic particle swarm optimization for economic load dispatch considering the generator constraints, *Energy Conversion & Management*; Vol 48:645–653.
- [30] **Jeyakumar DN, Jayabarathi T, Raghunathan T**, Particle swarm optimization for various types of economic load dispatch problems, *Electrical Power & Energy System*; Vol 28:36–42.
- [31] **Selvakumar IA, Thanushkodi K**, A new particle swarm optimization solution to nonconvex economic load dispatch problems, *IEEE Transactions on Power Systems*; Vol 22:1.
- [32] A. Immanuel Selva Kumar, K. Dhanushkodi, J. Jaya Kumar, C. Kumar Charlie Paul, "Particle Swarm Optimization Solution to Emission and Economic Dispatch Problem", *IEEE TENCON*, Vol.1, Page 435-439, 2003.

#### **BIOGRAPHY**

#### 1. Mohd Javed Khan

Mohd Javed Khan is from Bhopal,M.P,India born on 1990.Currently he is a research scholar in Oriental Institute Of Science and Technology in M.Tech (Power System). He received his Bachelor degree (2011)from Rajiv Gandhi Technical University, Bhopal. Area of interest is power system operation and control, power system optimizations, Artificial Intelligence.



#### 2. Hemant Mahala

Hemant Mahala is from Bhopal,M.P,India.Currently he is Associate Professor in Oriental Institute Of Science and Technology in M.Tech (Power System) Department. His area of interest is Load forecasting, Distribution Generation, Load flow ,FACTS technology, power system operation and control, power system optimizations, Artificial Intelligence.

